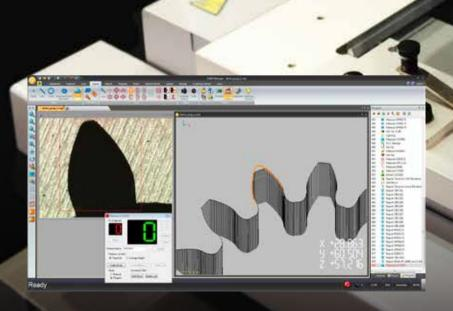


CMM-Manager for iNexiv

Expand the capabilities of multi-sensor measurement





EASY TO USE, RICH FUNCTIONALITIES

Expand your 3D tactile and video measuring capabilities with CMM-Manager, now available on Nikon iNEXIV hardware.

CMM-Manager is task-oriented, highly intuitive and offers powerful measuring and reporting capabilities. Main features are collision-free CAD-based path definition, virtual path simulation and accurate feature measurement for both tactile and vision probing.

BENEFITS

Intuitive - Task-oriented, user-friendly interface **Easy** — Drag and drop program structure

Powerful - CAD based alignment, programming, measurement & reporting

Flexible - Unified CMM, arm & vision software

True 3D multi-sensor - Vision / Laser AF / Tactile /
Rotary indexer

Multi-sensor 3D CAD collision-free measurement

CMM-Manager integrates vision measuring, autofocus laser scanning, touch probing and rotary indexing to provide a true 3D multi-sensor system for inspecting physical products based on CAD models.

Vision

Large Field-of-View, fast and accurate autofocus, edge detection, point filtering and versatile illumination.

Laser

High speed, high accuracy height measurement, regardless of video magnification.

Rotary indexer

Better tactile or vision probe accessibility for measuring round items.

Tactile

TP20 or TP200 touch probes to measure 3D surfaces or features that the vision camera cannot access.

ALIGN, MEASURE, REPORT, RUN...

Complete alignment toolbox

- Canned alignments for simple part geometry
- Advanced alignments for any part regardless of complexity or geometry.
- Create alignment from features measured by touch probe, vision sensor or laser AF
- CAD import
 - 2D DXF / IGES
 - 3D IGES / STEP
 - 3D Native formats





Efficient measurements

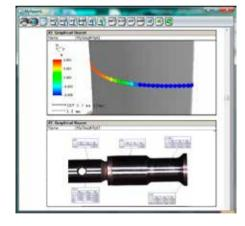
- Pick CAD features to create collision-free probe paths for tactile and vision measurements.
- Seamless transition from touch probe, vision probe and laser AF measurements
- Optimize measurement routine by drag-n-drop program editing



Extensive reporting

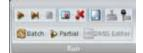
Print, save or output reports to external systems such as SPC software.

- Excel, PDF, Text, HTML, CSV
- 3D Color Graphical Reports
- Cross section analysis
- GD&T ASME Y14.5 2009



Automated program execution

- Batch execution for multi-part inspection
- Automated measurement for parts arranged in rectangular grid
- Create custom program library with Shop Floor Launcher



CMM-Manager – A multi-platform metrology software

Many metrology laboratories have an extensive set of equipment and have a need for a unified software. CMM-Manager is now available for iNexiv equipment, but can also be used on articulated arms, manual and CNC CMMs. This multi-platform use facilitates operator training, data exchange and software support.

Information on CMM-Manager capabilities and the supported systems can be found on www.CMMmanager.com





MCAx articulated measuring arm



Altera coordinate measuring machine

SPECIFICATIONS



	111111 2320	1510	111111 0333
Stroke XYZ (mm)	250 x 200 x 200	450 x 400 x 200	650 x 550 x 200
with TP20	200 x 200 x 166	400 x 400 x 166	600 x 550 x 166
with TP200	200 x 200 x 170	400 x 400 x 270	600 x 550 x 170
Max. permissible error ¹			
Еих,мре Еиу,мре	2+8L/1000 μm	2+6L/1000 μm	
Еихү,мре	3+8L/1000 μm	3+6L/1000 μm	
Euz,mpe	3+L/50 μm	3+L/100 μm	
(L = Length in mm)			
Available probing	2D Vision (color or B&W)		
	Laser AF (Z depth) ²		
	Tactile probe - TP20 / TP200		
Illumination			
Contour illumination	White LED diascopic illumination		
Surface illumination	White LED episcopic illumination		
Oblique illumination	8-segment white LED ring illumination		
Optional accessories	MCR20 Probe rack		
	Rotary indexer		
	Gear evaluation software		
1 Nikon's in-house test at 20°C +0.5k			

VMA-2520

VMA-4540

VMA-6555

- Nikon's in-house test at $20^{\circ}C \pm 0.5k$
- ² Laser AF is a Class 1 Laser Product
- Full specifications are available in iNEXIV VMA-series brochure

Applications

- Sheet metal parts
- Mechanical parts
- Plastic molded and rubber parts
- Implants

- Watch components, gears
- Connectors
- PCB's, lead frames, semiconductor, MEMS



NIKON METROLOGY NV

Geldenaaksebaan 329 B-3001 Leuven, Belgium phone: +32 16 74 01 00 fax: +32 16 74 01 03 Sales.NM@nikon.com

NIKON METROLOGY EUROPE NV

Sales.Europe.NM@nikon.com

NIKON METROLOGY GMBH tel. +49 6023 91733-0 Sales.Germany.NM@nikon.com

NIKON METROLOGY SARL tel. +33 1 60 86 09 76 Sales.France.NM@nikon.com

NIKON METROLOGY, INC.

Sales.US.NM@nikon.com

NIKON METROLOGY UK LTD.

tel. +44 1332 811349 Sales.UK.NM@nikon.com

NIKON CORPORATION

Shinagawa Intercity Tower C, 2-15-3, Konan, Minato-ku, Tokyo 108-6290 Japan phone: +81-3-6433-3701 fax: +81-3-6433-3784 www.nikon-instruments.jp/eng/

NIKON INSTRUMENTS (SHANGHAI) CO. LTD.

tel. +86 21 5836 0050 tel. +86 10 5869 2255 (Beijing office) tel. +86 20 3882 0550 (Guangzhou office)

NIKON SINGAPORE PTE. LTD.

tel. +65 6559 3618 nsg.industrial-sales@nikon.com NIKON MALAYSIA SDN. BHD.

NIKON INSTRUMENTS KOREA CO. LTD.

tel. +60 3 7809 3609 tel. +82 2 2186 8400

